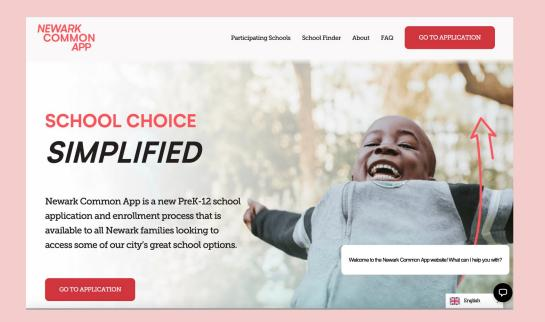


# Welcome to the Newark Common App Parent Guide

Please follow along to create a Newark Common App application for your student.



# **Getting started...**

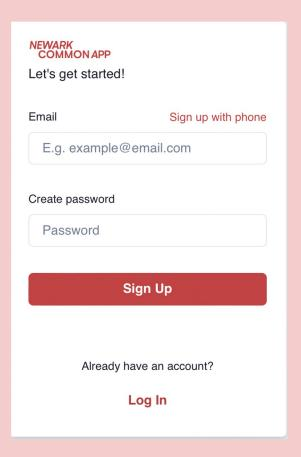


Visit us at <a href="https://www.newarkcommonapp.org">www.newarkcommonapp.org</a>
to get started on your student's application. Click the "GO TO APPLICATION" tab to get started.

You can always email us at info@newarkcommonapp.org if you have any questions.



## **Creating your parent account.**



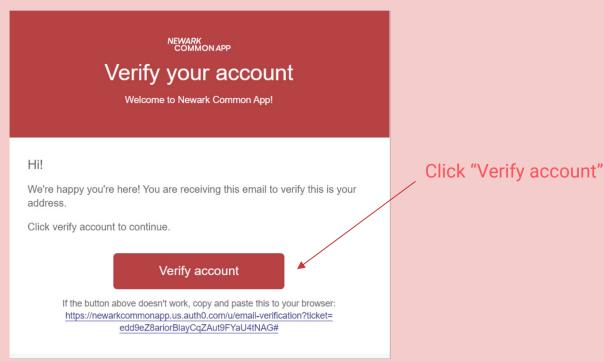
Once you click on the "GO TO APPLICATION" tab, you will be directed to this page create an account.

You can create an account with your email address or your cell phone number.

If you create an account using your email address, you will receive a verification email to verify your email address.
If you create an account with your cell number, you will not need to create a password.



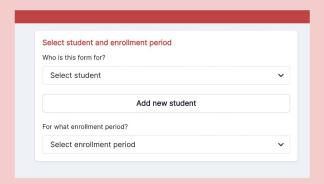
# **Creating your parent account.**



You should receive a confirmation email/text depending on how you applied stating that you submitted an application for Fall 2025.



# Add students to your account and begin the application.





- 1. Click add new student and fill in the student's information.
- 2. Once done, in "Who is this form for" you click on the student's name.
- 3. Choose the enrollment period- Fall 2025
- 4. Drop down to "Apply"
- 5. Click "Next"

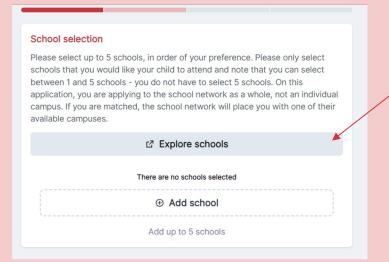
Who is this form for?	
Mark Rodriguez	•
Add new student	
For what enrollment period?	
Fall 2025	~
What do you want to do?	
Apply	~



# Complete the application (1 of 2)

#### **Background questions** Note: To be eligible for Kindergarten, your child must be 5 by October 1, 2025. To be eligible for PK-4 your child must be 4 by October 1, 2025 and to be eligible for PK-3 your child must be 3 by October 1, 2025. Parent/Guardian relationship to student: Select answer Student current school: Select answer Current grade: Select answer V Note: Newark Common App schools will honor grade retention decisions made by other Newark Common App schools. This means that if your child is retained in the same grade level by your current school, your new school may also maintain this retention decision. Grade applying for: Select answer Student gender: Select answer Student Address

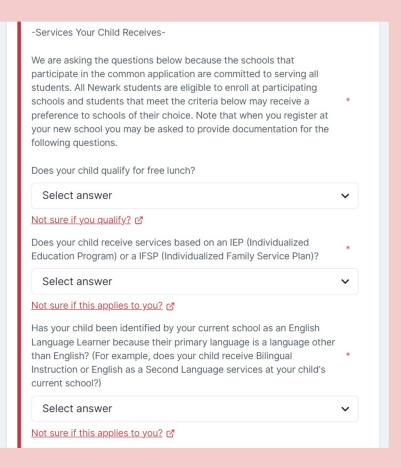
- -Begin with "Background questions"
- -Add up to 5 schools in order of your preference the system will not allow you to apply to your current school, because you do not need to apply in order to stay at your current school.



\*Use the Explore Schools button to learn more about schools.



# Complete the application (2 of 2)



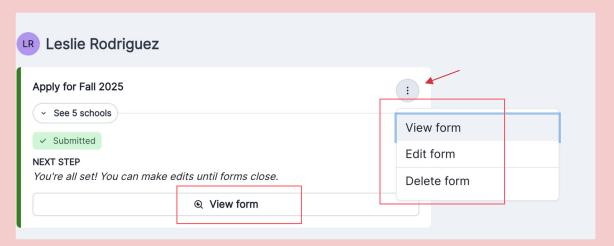
- -Answer additional questions about siblings and services your child receives.
- -Make sure to indicate if your child has a sibling already attending one of the schools you are applying for
- -Continue until you reach the confirmation page
- -Sign the bottom and submit your application



## View or edit your application

- -You can view or edit your application for the Fall 2025 school year anytime until the deadline on **March 17, 2025**
- -Click on the 3 dots to get a drop down box Use the view button to see your application, use the edit button to make changes, or "delete form" if you no longer wish to submit an application
- -If you edit your application you must re-submit the application!

If you do not re-submit your application will stay in draft form and we will not be able to process the application to match your child to the schools of your choice.





# Waiting for your offer

# Match Release Letters will go out: April 10, 2025.

You can log back into your account on April 10th to view and accept the seat your student has been offered.



